
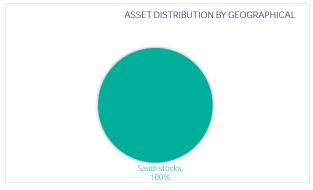
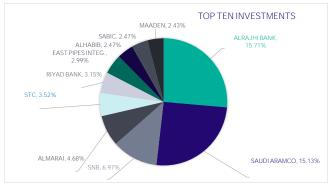
The objective of the fund	Date			
It is an open-ended public fund that invests in Saudi stocks and aims to achieve long-term capital growth	12/31/2024			
Definitions				
Standard Deviation Sharpe Ratio	Most of the time the fund's monthly average return will fluctuate, at least, by this number It determines the reward per			
	unit of risk taken by the fund Measure of how closely a portfolio follows its benchmark Risk relative to benchmark index			
	Difference between the fund's actual returns and the expected returns given its risk			
	The risk adjusted Excess return, shows manager's skill			
Price information as at the end of the quarter :				
r nee information as at the end of the qualiter.				
	38.04			
Unit Price Change in unit price (compared to the prevolus	38.04 -2.05%			
Unit Price Change in unit price (compared to the prevolus quarter)				
Unit Price Change in unit price (compared to the prevolus quarter) Total units of the fund	-2.05% 3,472,518.65			
Unit Price Change in unit price (compared to the prevolus quarter) Total units of the fund Total Net Assets	-2.05% 3,472,518.65			
Unit Price Change in unit price (compared to the prevolus quarter) Total units of the fund Total Net Assets P/E ration Details of the fund's ownership investments	-2.05%			
Unit Price Change in unit price (compared to the prevolus quarter) Total units of the fund Total Net Assets P/E ration	-2.05% 3,472,518.65			







Return (cumulative)					
Item					
Fund Performance	(2.05)	(2.21)	(2.21)	37.92	109.80
Benchmark Performance	(1.55)	0.58	0.58	6.69	44.24
Performance difference	(0.50)	(2.79)	(2.79)	31.23	65.56
Performance & Risk					
Performance & Risk standards					
Standard Deviation	1.34	15.55	15.55	18.12	19.45
Sharpe Ratio	(2.44)	(0.49)	(0.49)	0.40	0.69
Tracking Error	1.47	9.30	9.30	6.68	5.98
Beta	0.48	1.03	1.03	1.00	0.99
Alpha	(0.45)	(2.36)	(2.36)	9.17	8.07
	(0.30)	(0.29)	(0.29)	1.35	1.39



Disclaime

Past performance is neither an indication nor a guarantee of future returns. The value of units and income from them can go up or down , investors may receive less than what they have originally invested. Additionally, fees charged on funds and currency exchange rates may have additional adverse effects. Investors should consider their individual, and financall situation prior to entering into a specific product/fund and should seek advice from investment and legal professionals. Detailed and specific conformation related to the product is provided in the terms and conditions , applicable to the fund which should be read and understood prior to entering into it.

Contact Details

Riyad Capital Head Office Garnada Business Park 2414 Al-Shohda Dist. Unit No 69, Riyadh 13241-7279 Saudi Arabia Tel: 920012299 Email address: ask@riyadcapital.com http://www.riyadcapital.com/en/

Riyad Capital is a Saudi Closed Joint Stock Company with Paid up capital of SR 500 million, licensed by the Saudi Arabian Capital Market Authority NO.07070-37. Commercial Registration No: 1010239234. Head Office: Granada Business Park 2414 Al-Shohda Dist. – Unit No 69, Riyadh 13241 - 7279 Saudi Arabia.