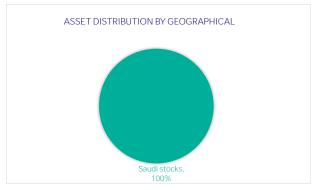

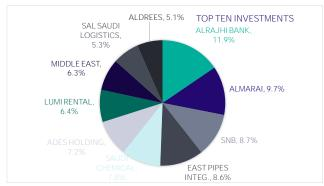
The objective of the fund	Date				
It is an open-ended public fund that invests in Saudi stocks and aims to achieve capital growth in the medium and long term.	12/31/2024				
Definitions					
Standard Deviation Sharpe Ratio Tracking Error Beta Alpha	Most of the time the fund's monthly average return will fluctuate, at least, by this number It determines the reward per unit of risk taken by the fund Measure of how closely a portfolio follows its benchmark Risk relative to benchmark index Difference between the fund's actual returns and the expected returns given its risk				
	The risk adjusted Excess return, shows manager's skill				
	The risk adjusted Excess return, shows manager's skill				
	The risk adjusted Excess return, shows manager's skill				
Price information as at the end of the quarter :					
Price information as at the end of the quarter : Unit Price Change in unit price (compared to the prevoius quarter)	17.4£ -7.249				
Price information as at the end of the quarter : Unit Price Change in unit price (compared to the prevolus quarter) Total units of the fund	17.4¢ -7.249 13.302.240.07				
Price information as at the end of the quarter : Unit Price Change in unit price (compared to the prevolus quarter) Total units of the fund Total Net Assets	17.4£ -7.249				
Price information as at the end of the quarter: Unit Price Change in unit price (compared to the prevolus quarter) Total units of the fund Total Net Assets P/E ration	17.4¢ -7.245 13.302,240.01				
Price information as at the end of the quarter: Unit Price Change in unit price (compared to the prevolus quarter) Total units of the fund Total Net Assets P/E ration Details of the fund's ownership investments Full Ownership	17.4¢ -7.245 13.302,240.01				







und Performance	(7.24)	(8.72)	(8.72)	71.21	N/A
Benchmark Performance	(1.55)	0.58	0.58	6.69	N/A
Performance difference	(5.69)	(9.30)	(9.30)	64.52	N/A
Performance & Risk					
Performance & Risk standards	3 Months	YTD	One year	Three years	Five years
Standard Deviation	2.50	22.88	22.88	19.6	N/A
Sharpe Ratio	(3.38)	(0.62)	(0.62)	0.8	N/A
Fracking Error	1.85	16.14	16.14	12.6	N/A
Beta .	0.68	1.39	1.39	0.9	N/A
Alpha	(2.11)	(8.03)	(8.03)	18.1	N/A
nformation Ratio	(2.54)	(0.55)	(0.55)	1.4	N/A



Disclaime

Past performance is neither an indication nor a guarantee of future returns. The value of units and income from them can go up or down , investors may receive less than what they have originally invested. Additionally, fees charged on funds and currency exchange rates may have additional adverse effects. Investors should consider their individual, and financail situation prior to entering into a specific product/fund and should seek advice from investment and legal professionals. Detailed and specific conformation related to the product is provided in the terms and conditions , applicable to the fund which should be read and understood prior to entering into it.

Contact Detail

Riyad Capital Head Office Garnada Business Park 2414 Al-Shohda Dist. Unit No 69, Riyadh 13241-7279 Saudi Arabia Tel: 920012299 Email address: ask@riyadcapital.com http://www.riyadcapital.com/en/

Riyad Capital is a Saudi Closed Joint Stock Company with Paid up capital of SR 500 million, licensed by the Saudi Arabian Capital Market Authority NO.07070-37. Commercial Registration No: 1010239234. Head Office: Granada Business Park 2414 Al-Shohda Dist. – Unit No 69, Riyadh 13241 - 7279 Saudi Arabia.