Riyad Al Mutahafedh Sharia Fund



January-25

Fund Facts	
Fund Type	Fund of funds
Shari'ah Status	Shariah Compliant
Fund Currency	SAR
NAV	17.58
Fund Size (AuMs)	23.31
Inception Date	Dec-02
Benchmark	DJ Islamic Markets 8%,
	S&P Saudi Sharia 2% , Dow
	Jones Sukuk Total Return
	(ex-Reinvestment) 15%,
	SAIBOR 1M 75%

Trading Information	
Bloomberg Ticker:	RHADIP2 AB Equity
Tadawul Ticker:	001043

Administrativ	e		
Initial/Minimum Bal	ance	SAR	5,000
Min Subscription/R	edemption	SAR	1,000
Valuation/Dealing [Days	Mo	on to Thu
Settlement In		5 Busin	ess Days
Management Fee			0.10%
Subscription Fee			1.00%
Expense ratio			0.08%
Risk Profile			
Low Risk	Meduim Risk	High	Risk
◀			→
1	3 4 5	6	7

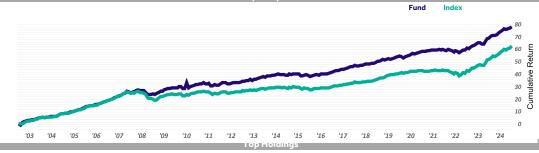
Fund Investment Objective

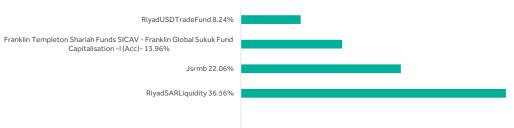
Al Mutahafedh Shariah Fund is an open-ended public holding fund that invests in underlying funds of various asset classes which are compliant with Shariah regulations. The objective of the fund is to preserve capital and to realize a decent rate of return by investing on average 90% in fixed income and money market funds while on average 10% of the fund are invested in local and global equity funds.

*Not annualized if less than one year


				NOT allituali	zed ii iess triaii one year
Performance in F	und Cur	rency (Ne	et Returr	1)	
Short Term Return*	1 Month	3 Months	6 Months	9 Months	YTD
Fund	0.57%	1.07%	2.24%	4.19%	0.57%
Benchmark	0.68%	1.49%	3.10%	5.44%	0.68%
Calendar Returns	2024	2023	2022	2021	2020
Fund	5.09%	5.69%	-0.51%	1.70%	2.20%
Benchmark	6.55%	7.58%	-0.04%	1.02%	0.97%
Annualized Return	1 Year	3 Years	5 Years	10 Years	Since Inception
Fund	5.31%	3.81%	2.89%	2.48%	2.65%
Benchmark	6.90%	5.04%	3.27%	2.62%	2.42%
Cumulative Return					
Fund	5.31%	11.87%	15.30%	27.73%	77.88%
Benchmark	6.90%	15.91%	17.47%	29.48%	69.38%
Statistical Analysis					
	1 Year	3 Years	5 Years	10 Years	Since Inception
Excess Return	-1.59%	-1.23%	-0.39%	-0.14%	0.23%
Alpha	-1.38%	-0.69%	0.10%	0.15%	0.34%
Beta	0.98	0.90	0.85	0.89	0.96
Standard Deviation	1.18%	1.76%	1.61%	1.40%	1.87%
Sharpe Ratio	-0.06	-0.21	0.19	0.48	0.56
Information Ratio	-4.48	-2.91	-0.46	-0.19	0.18
Tracking Error	0.34%	0.42%	0.83%	0.72%	1.25%

Since inception performance





Assets allocation



GIPS Compliant

Riyad Capital claims compliance with the Global Investment Performance Standards (GIPS®), GIPS® is a registered trademark of CFA Institute. CFA Institute obes not endorse or promote this organization, nor does it warrant the accuracy or quality of the content contained herein. The expense ratio includes admin fees, advertising fee, Audit fee, Custody fee, management fee, audit fee, Sama fees, Transaction fees, VAT fees, Tadawul fees. And ZAKAT.

