
## Riyad Al Shuja'a Fund

## February-25



Trading Information	
Bloomberg Ticker:	RSHUJA1 AB Equity
Tadawul Ticker:	001032

Administrative	e		
Initial/Minimum Balance		SAR	5,000
Min Subscription/Re	SAR	1,000	
Valuation/Dealing D	ays	Мо	n to Thu
Settlement In		5 Busine	ess Days
Management Fee			0.65%
Subscription Fee			1.00%
Expense ratio			0.12%
Risk Profile			
Low Risk	Meduim Risk	Hig	h Risk
<del></del>			
1 2	3 4 5	6	7

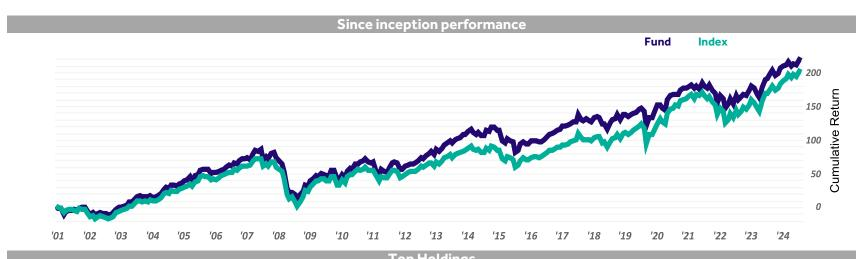
# الرياض المالية Riyad Capital

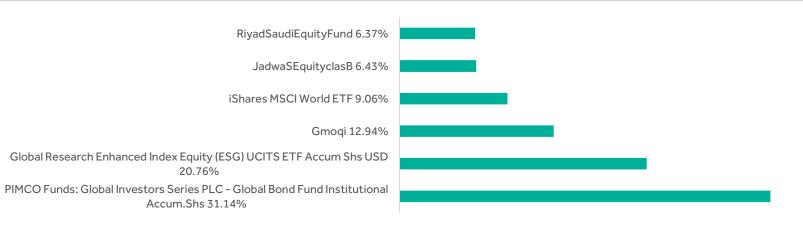
### Fund Investment Objective

Al Shuja'a Fund is an open-ended public holding fund that invests in underlying funds of various asset classes. The objective of the fund is to provide investors with decent long-term capital growth by investing on average 60% in local and global equity funds while on average 40% of the fund are invested in fixed income and money market funds.

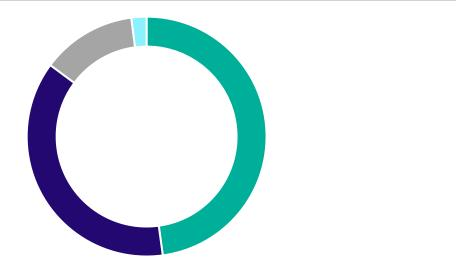
\*Not annualized if less than one year  $\,$ 

Performance in Fund Currency (Net Return)					
Short Term Return*	1 Month	3 Months	6 Months	9 Months	YTD
Fund	-0.71%	0.88%	1.54%	6.29%	1.75%
Benchmark	-0.59%	0.89%	2.73%	8.09%	1.49%
Calendar Returns	2024	2023	2022	2021	2020
Fund	7.43%	13.98%	-10.50%	6.71%	8.46%
Benchmark	10.03%	15.08%	-13.74%	9.86%	11.29%
Annualized Return	1 Year	3 Years	5 Years	10 Years	Since Inception
Fund	5.80%	4.59%	5.52%	4.01%	5.07%
Benchmark	8.70%	4.59%	6.66%	4.82%	4.81%
<b>Cumulative Return</b>					
Fund	5.80%	14.40%	30.80%	48.16%	221.27%
Benchmark	8.70%	14.40%	38.01%	60.04%	202.70%
Statistical Analysis					
	1 Year	3 Years	5 Years	10 Years	Since Inception
Excess Return	-2.90%	0.00%	-1.14%	-0.81%	0.26%
Alpha	-3.55%	0.26%	-0.49%	-0.51%	0.43%
Beta	1.11	0.94	0.90	0.94	0.97
Standard Deviation	5.56%	9.56%	9.97%	9.24%	10.62%
Sharpe Ratio	0.10	0.03	0.29	0.23	0.32
Information Ratio	-2.29	0.00	-0.44	-0.35	0.09
Tracking Error	1.21%	1.61%	2.54%	2.30%	2.92%





#### Assets allocation



- International Equity 47.84%
- International Fixed Income 37.32%
- Local Equity 12.79%
- Local Money Market 2.04%

### GIPS Compliant

Riyad Capital claims compliance with the Global Investment Performance Standards (GIPS®). GIPS® is a registered trademark of CFA Institute. CFA Institute does not endorse or promote this organization, nor does it warrant the accuracy or quality of the content contained herein. The expense ratio includes admin fees, advertising fee, Audit fee, Custody fee, management fee, audit fee, Sama fees, Transaction fees, VAT fees, Tadawul fees. And ZAKAT.

