# **Riyad Saudi Equity Fund**

# الرياض المالية Riyad Capital

### November-24

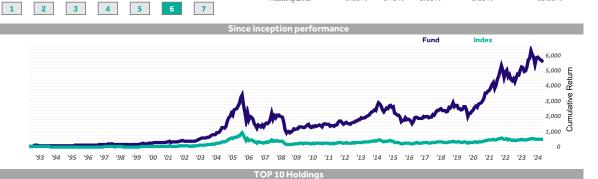
Fund Facts	
Fund Type	Equity
Shari'ah Status	Conventional
Fund Currency	SAR
NAV	37.61
Fund Size (AuMs)	129.56
Inception Date	Dec-92
Benchmark	Tadawul All Share Index


Low Risk	Meduim Risk	High Risk		
Risk Profile				
Expense ratio		0.169		
Subscription Fee		1.009		
Management Fee			1.509	
Settlement In		3 Business Day		
Valuation/Dealing Days		S	Sun to TI	
Min Subscription/R	SAR	1,00		
Initial/Minimum Bal	SAR	5,00		
Administrativ	e			
Tadawul Ticker:			0010	
Bloomberg Ticker:		RIYEQU1 AB Equit		
Trading Information		DIVEOUS	D = -	

#### **Fund Investment Objective**

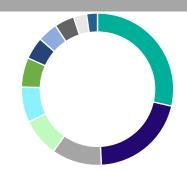
The Fund aims to provide long-term capital growth through investing its assets mainly in listed Saudi joint stock companies across different sectors.

\*Not annualized if less than one year Performance in Fund Currency (Net Return) Short Term Return\* 1 Month 3 Months 6 Months 9 Months YTD Fund -2.08% -4.69% 2.69% -12.12% -3.31% Benchmark Calendar Returns 2023 2022 2021 2020 2019 31.47% 7.27% 41.30% 7.65% 11.76% Fund Benchmark 14.21% -7.12% 29.83% 4.13% 6.62% 1 Year 3 Years 10 Years Since Inception 5 Years **Annualized Return** Fund 5.28% 12.67% 17.35% 8.51% 13.53% Benchmark 4.15% 2.50% 8.17% 2.51% 6.19% Cumulative Return Fund 5.28% 43.05% 122.58% 126.38% 5711.34% Benchmark 4.15% 7.68% 48.13% 28.19% 582.77% Statistical Analysis 1 Year 3 Years 10 Years Since Inception 10.18% 6.00% Excess Return 9.18% Alpha 1.10% 10.15% 8.74% 6.03% 8.62% Reta 1 13 1.01 1.00 0.95 0.90 Standard Deviation 17.77% 18.25% 19.63% 19.42% 24.76% Sharpe Ratio -0.02 0.48 0.76 0.35 0.44 Information Ratio 0.12 1 56 1.56 1.14 0.57 Tracking Error 9.21% 6.45% 5.83% 5.23% 13.85%





Sector allocation



# ■ Banks 28.30%

- Energy 20.40%
- Health Care Equipment & Services 10.54%
- Materials 8.04%
- Transportation 7.46%
- Software & Services 6.20%
- Food Beverage & Tobacco 4.66%
- Telecommunication Services 4.23%
- [Cash] 4.16%
- Media & Entertainment 2.75%
- Capital Goods 2.29%

## GIPS Compliant

Riyad Capital claims compliance with the Global Investment Performance Standards (GIPS®). GIPS® is a registered trademark of CFA Institute. CFA Institute does not endorse or promote this organization, nor does it warrant the accuracy or quality of the content contained herein.

The expense ratio includes admin fees, advertising fee, Audit fee, Custody fee, management fee, audit fee, Sama fees, Transaction fees, VAT fees, Tadawul fees. And ZAKAT.

